

City of Lakewood Building & Safety Section (562) 866-9771 Ext. 2350

WHERE REQUIRED

The swimming pool "fencing" ordinance in Los Angeles County requires that all swimming pools or other artificially created pools, public or private, more than 18" (LMC 8010) in depth, be surrounded by a protective fence. This fence may enclose the pool itself or the entire premises.

FENCE CONSTRUCTION

- Wood Redwood or pressure treated posts not less than 3" by 3" set not more than 10 feet apart embedded at least 18" in the ground. Vertical boards at least ¹/₂" thick shall be fastened securely to not less than 2 horizontal rails at least 2" by 3" in dimension.
- *Wire* Galvanized wire mesh, minimum 11 gauge, with galvanized pipe posts of at least 1 1/4" diameter spaced not more than 10 feet apart. Posts shall be set not less than 12" in concrete, in post holes 6" in diameter and 18" deep.
- *Masonry* Shall have a concrete footing at 12" wide and 6" thick, with bottom not less than 12" below ground surface. Any wall reinforcing steel shall be embedded in the footing.
- *Height* Fences shall be not less than five feet in height above ground level at all places.
- *Openings* No openings except doors or gates, with an area greater than fifty (50) square inches, <u>except that a rectangular</u> <u>opening having no horizontal dimension exceeding four inches, may have a greater area.</u>

GATES AND DOORS

Gates and doors shall meet fence requirements for height and durability. Also, they shall be self-closing and self-latching by means of devices located not less than 54 inches above grade, walk or exterior side. The release mechanism shall be located on the swimming pool side of the barrier at least 3 inches below the top of the gate. The gate and barrier shall have no openings greater than ¹/₂ inch within 18 inches of the release mechanism. **Gates and doors shall open outward away from the pool.**

CLOSERS

The closing system shall have adequate capacity and strength to readily and automatically close the door or gate and engage the latch after each time or purpose or operation. The devices may be gravity or spring loaded. Any mechanism exposed to the weather shall be of a type intended for such locations.

LATCHES

The latching mechanism and installations shall be capable of keeping the gate or door closed at all times when not in actual use. The device shall be self-latching. The latch and its operating controls shall be located not less than 54 inches above walk, steps, or grade of the exterior side.

Note: Additional locking devices, hooks or bolts may be installed for security of the premises, providing they are arranged so they do not in any way obstruct, interfere with, or preclude the normal satisfactory operation of the required latching system.

DOUBLE DOOR OR PAIRS OF GATES

These installations are not acceptable if they require one leaf to be made fixed or inactive to engage the hardware or latching device from the other or active leaf. Such an arrangement is impractical, if not impossible, to make fully self-closing and self-latching. Special approval is required for installations having both leaves active.

WIDE DOOR AND GATES

These present special problems requiring stronger construction and continued maintenance. A 4-foot leaf is the recommended maximum width. Obtain specific or individual approval for greater dimensions.

DRIVEWAY GATES

<u>Doors or gates across driveways are not approved, as they cannot be made to comply.</u> During operation, they must be held in the open position. Also, they would be in pairs or a wide sliding type.

GARAGE DOORS AND CARPORTS

Overhead, folding, sliding or wide-swinging type garage entrance doors are not adaptable to self-closing and-latching installations and are not acceptable in providing the protective enclosure for swimming pools. Such doors are frequently left in the open position, thus exposing any man-door or service entrance from the garage interior to the pool area.

GARAGE SERVICE DOORS

All utility, pilot, or man-doors at service entrances opening from a garage or carport into a pool yard area shall be made to conform to the ordinance. They shall be made self-closing and self-latching. The doors shall be of suitable materials and construction. The latch shall be installed not less than 54 inches above grade, walk or exterior side.

ACCESS FROM LIVING AREAS

Doors that provide access to pool areas from habitable rooms of dwelling units are considered as under the observation and supervision of the building occupants, and therefore do not require the conforming hardware.

COURTS AND BREEZEWAYS

Passageways and pool access through breezeway areas or apartment house courts require special care. These are not habitable spaces and they must be provided with conforming protection. The normal closing and latching methods are not readily adaptable to certain conditions. Standard doorknob heights, panic bar installations, metal frame and glass doors, gates, or fences crossing required exit routes, and key-operated hardware all requires consideration.

ALTERNATES

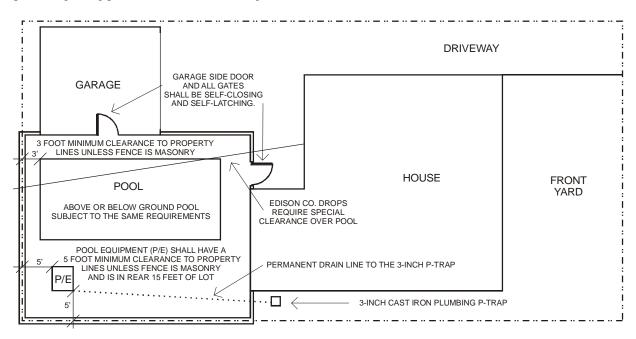
The County engineer/City Plan Checker shall approve any type fence, gate, or door construction other than that specified above, before it is installed.

MAINTENANCE

The nature and manner of usage require continual maintenance. Sagging gates, loose parts, worn latches, broken or binding members shall be replaced or repaired.

COMPLAINTS

Any complaints regarding protection or nonconforming conditions should be made to the nearest Sheriff's Station.



The Edison Company electric service drops need to be changed to special drops if there is less than 20 feet clearance over the edge of pool. With the special drops, the clearance can be reduced to a 16-foot clearance over the diving board and 12 feet over the water.

A 3-inch cast iron plumbing P-trap is to be installed outside, within 10 feet of a plumbing vent. See the Plumbing Code & Appendix G for specific information. A permanent line is required from the discard outlet of the pool filter to the 3-inch plumbing P-trap.

Electrical equipment for storable pools need ground-fault interrupter protection. No outdoor electric receptacles are allowed within 10 feet of any type poolside wall. Ground-fault circuit interrupters are required for receptacles between 10 to 15 feet of poolside wall. See National Electric Code Article 680 for specific information.

THIS INFORMATION SHEET IS INTENDED TO SERVE AS A GUIDE TO THE HOMEOWNER TO ANSWER COMMONLY ASKED QUESTIONS. ALL WORK IS REQUIRED TO COMPLY WITH ALL APPLICABLE CODES. FOR MORE SPECIFIC INFORMATION, PLEASE CONTACT A BUILDING INSPECTOR.



BUILDING CODE MANUAL COUNTY OF LOS ANGELES DEPARTMENT OF PUBLIC WORKS BUILDING AND SAFETY DIVISION Based on the 2017 LACBC

SWIMMING POOLS, SPAS AND HOT TUBS, ENCLOSURES, AND SAFETY DEVICES

The purpose of this policy is to identify the related code requirements for swimming pools, spas and hot tubs, fish ponds, and other bodies of water; describe the pool enclosure requirements; and list exceptions to the requirement for installing a pool enclosure. In addition, this policy clarifies how to handle fence repair for existing pools and pool enclosure; and address maintenance requirements for alterations, additions, and repairs to existing dwelling. This policy shall apply to all one- and two-family dwellings.

- 1. Identify all the code requirements
 - A. LACBC Section 3109.4.4 Based on State Statutes: AB 3305 (1996), AB 2977 (2006), AB 382 (2007), SB 442 (2017). This section applies to Pools for Single Family Dwellings constructed or altered after January 1, 2007.
 - B. LACBC Chapter 31B Based on Department of Public Health (DPH) requirements. These provisions apply to all Public Pools, including residential (more than 3 dwelling units) pools and all commercial pools.
 - C. Chapter 11.50 of the County of Los Angeles Health and Safety Code (HSC) Title 11. These provisions apply to all swimming pools, fish ponds, and other outdoor bodies of water.
 - D. Chapter 11.51 HSC. These provisions apply to indoor and outdoor swimming pools, spas, hot tubs and other bodies of water located on the premises of a Single-Family Dwelling.
- 2. Clarification of terms (Definitions)
 - A. **POOL.** Any structure intended for swimming or recreational bathing that contains water over 18 inches deep.
 - B. **POOL ENCLOSURE.** Pool enclosure shall encompass all references to fences, barriers, and separation fence.
 - C. **TEMPORARY BARRIER.** A temporary pool enclosure, which is used to prevent the public from injuries due to excavations during construction of a pool. The temporary barrier shall be not less than 6 feet high in accordance with LACBC Section 3306.9.

No. 118		
3109.4.4		
Article 1	BUILDING CODE MANUAL	Page 2 of 8

- D. **BODY OF WATER.** Any outdoor structure other than a pool, as defined, that contains water over 24 inches deep, such as a water feature or a fish pond.
- 3. Protection of Excavation During Construction

Every excavation for the construction of a pool located 5 feet or less from the street lot line shall be enclosed with a temporary barrier. Where the excavation is located more than 5 feet from the street lot line, a temporary barrier shall be erected when required by the building official. Temporary barriers shall be maintained until the permanent pool enclosure and safety devices have been installed and approved by the building official.

- 4. Location of pool enclosure
 - A. The pool enclosure shall be constructed around the pool, except when approved by Building Official.
 - B. Stairways, ramps, and landings for slides or similar pool features shall have handrails and/or guardrails when they are 30" above adjacent grade in accordance with LACBC Section 1015.2.
- 5. Height of pool enclosure and other construction requirements
 - A. The top of the pool enclosure shall be at least 60 inches above grade. The height shall be measured from the side away from the pool as depicted in LACBC Figure 31B-4 and 31B-5.
 - B. Maximum vertical clearance between ground and the bottom of the barrier shall be 2 inches above earth.
 - C. Any decorative design work on the side away from the pool, such as protrusions, indentations, or cutouts, which render the pool enclosure easily climbable, is prohibited.
 - D. Gaps or voids, if any, shall not allow passage of a 4-inch diameter sphere.
 - E. Horizontal members that create a "ladder" effect are prohibited unless stated otherwise below.

	3109.4.4 Article 1	BUILDING CODE MANUAL	Page 3 of 8
--	-----------------------	----------------------	-------------

6. Construction material for the pool enclosure

A. Chain Link

- 1. The wire for the chain link shall not be less than 11-gauge.
- 2. The posts shall be galvanized pipe at least 1-1/4 inch in diameter and spaced not more than 10 feet apart.
- 3. The posts shall be set not less than 12 inches into concrete. The concrete shall be poured into a hole minimum 6 inches in diameter and minimum 18 inches deep.
- 4. Openings in the chain link shall not be greater than 1-3/4 inches measured horizontally.
- B. <u>Solid Wood</u>
 - 1. Redwood or pressure treated posts shall be no less than 3 inches by 3 inches, set no more than 10 feet apart, and embedded at least 18 inches in the ground.
 - 2. The vertical boards at least 1/2-inch thick shall be placed side-by-side without any gaps or spaces.
 - 3. The vertical boards shall be securely fastened to no less than two horizontal rails that are at least 2 inches by 3 inches in cross section.
 - 4. The distance between the tops of the horizontal rails located on the outside of the fence shall not be less than 45 inches apart.

C. Masonry/Concrete

- 1. Masonry fences shall be supported on a foundation of concrete extending not less than 12 inches below grade, not less than 12 inches in width, and not less than six inches in thickness.
- 2. Reinforcing steel located in the masonry wall, when required, shall be embedded 16 bar diameters into the footing.

D. Wrought Iron

- 1. When horizontal members are spaced less than 45 inches apart, the horizontal members shall be placed on the inside face of the fence and vertical members shall be spaced at 1-3/4 inches maximum.
- 2. When the distance between the tops of horizontal members is 45 inches or more, vertical member spacing may be increased up to 4 inches.

E. Combination of Material

Different materials used in the horizontal direction shall be permitted, provided each portion of the pool enclosure meets the requirements of this section. Different materials used in the vertical direction (one-on-top of another) shall be prohibited, unless approved by the Building Official.

F. Mesh Pool Fencing

Mesh pool fencing that meets ASTM Standard F2286 shall be approved by Research Section. Installation shall comply with all conditions of approval specified in a valid Research Bulletin.

7. Gates

- A. Pedestrian walkway access gates when part of the pool enclosure shall meet all the construction requirements of Section 5 and 6.
- B. The gate shall be self-closing and self-latching.
- C. The gate shall open or swing away from the pool.
- D. The release mechanism of the self-latching device shall not be located less than 60 inches from the bottom of the gate.
- E. The following doors and gates are prohibited as part of the pool enclosure due to intrinsic problems with self-closing or self-latching devices:
 - 1. Double doors or pairs of gates
 - 2. Doors or gates wider than 4 feet
 - 3. Driveway gates
 - 4. Overhead garage doors

No. 118		
3109.4.4		
Article 1	BUILDING CODE MANUAL	Page 5 of 8

F. Additional locking devices, hooks or bolts may be installed for security of the premises, provided normal satisfactory operation of the required self-closing and self-latching systems is maintained.

8. Exceptions

A. Buildings may be part of the pool enclosure

- 1. Exterior wall of a building in combination with a pool enclosure, which completely surrounds the pool and obstructs access to the pool, shall be permitted.
- 2. All doors providing direct access from a dwelling unit to the pool shall comply with one of the following:
 - a. The door shall have an alarm that sound continuously for a minimum of 30 seconds within 7 seconds after the door and its screen, if present, are opened, and shall be capable of providing a sound pressure level of not less than 85 dBA when measured indoors at 10 feet. The alarm shall automatically reset under all conditions. The alarm system shall be equipped with a manual means, such as a touchpad or switch, to temporarily deactivate the alarm for a single opening. Such deactivation shall last no longer than 15 seconds. The deactivation switch shall be located at least 54 inches above the threshold of the door, or
 - b. The door shall have self-closing and self-latching devices with a release mechanism placed no lower than 54 inches above the floor.
- 3. All doors providing direct access from a garage or accessory structure to the pool shall be self-closing and self-latching with a release mechanism located not less than 54 inches above the floor.
- B. Above-ground swimming pool structure. Where an above-ground swimming pool structure is used as a barrier or where the barrier is mounted on top of the swimming pool structure, the ladder or steps shall be secured to prevent access, or they shall be surrounded by a barrier. When the barrier is mounted on top of the above-ground pool structure, the maximum vertical clearance between the top of the pool structure and the bottom of the barrier shall not allow the passage of a sphere 4 inches in diameter.
- C. **Use of other safety devices.** Lockable spa covers shall comply with ASTM Standard F1346.

9. Drowning Prevention Safety Features

Effective January 1, 2018, Health and Safety Code Section 115922 (LACBC 3109.4.4.2) requires new swimming pools or spas or remodeled swimming pools or spas at a private single-family home to be equipped with at least 2 drowning prevention safety features. Compliance with the pool enclosure requirements above shall serve as one of the required safety features. A second feature from the list below must be installed:

- A. Removable mesh fencing that meets ASTM Standard F2286.
- B. A pool safety cover that meets ASTM Standard F1346.
- C. A pool alarm that, when placed in the pool, will sound upon detection of entrance into the water. The pool alarm shall meet ASTM Standard F2208.
- D. Other means of protection, if the degree of protection afforded is equivalent to the other devices specified above and has been independently verified by an approved testing laboratory as meeting standards for the device established by ASTM or ASME.
- 10. Repair or replacement of fencing for existing pools
 - A. Replacement of existing pool enclosure shall comply with this policy.
 - B. Existing pool enclosures constructed prior to January 1, 2007 shall be maintained in good condition without having to comply with all the above requirements.
 - C. Any alteration, addition or repair to an existing pool, spa, hot tub or pool enclosure, shall require the pool enclosure to comply with all the above requirements.

Exceptions:

- 1. Alterations such as re-plastering or changing the decking, tile or coping.
- 2. Projects that only require electrical, plumbing or mechanical permits, such as replacing pumps, gas lines or heaters.
- D. Existing homes may install battery-operated alarms when a new pool is built or a pool/spa alteration triggers requirement of Section 8-A-2-a.

No. 118		
3109.4.4		
Article 1	BUILDING CODE MANUAL	Page 7 of 8

- 11. Alterations, additions, or repairs to an existing dwelling
 - A. Alterations or additions to an existing dwelling that create new access points to the pool area shall comply with all the requirements of this policy.
 - B. Repairs or replacement of doors in existing dwellings built prior to September 1, 1995 are not required to have an alarm or be self-closing and self-latching if the existing doors being repaired or replaced do not have an alarm or are not self-closing and self-latching.
- 12. Fence and Gate details
 - A. Attachment A, for sample fence and gate construction.
 - B. Attachment B, swimming pool drowning prevention safety features.
- 13. Complaints or code violations

Complaints regarding missing or damaged pool barriers of occupied buildings shall be referred to the nearest Sheriff's Station (HSC 11.50.130). For vacant buildings, complaints shall be referred to the Property Rehabilitation Section.

Attachments

Supersedes BCM 3109 Article 1 dated 03-05-18

Page 8 of 8

. 1

WRITTEN BY: MIGUEL GARCIA Supervising Building and Safety Engineering Specialist **REVIEWED BY: POLICY COMMITTEE**

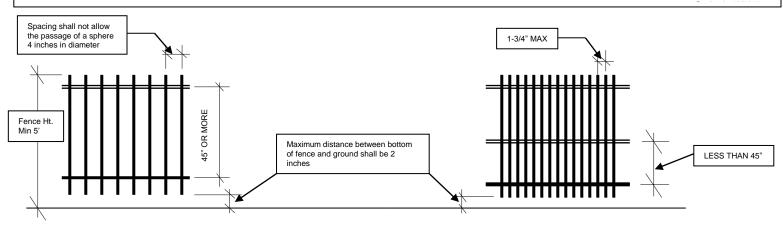
APPROVED BY:

FADY KHALIL Principal Engineer

Attachment A

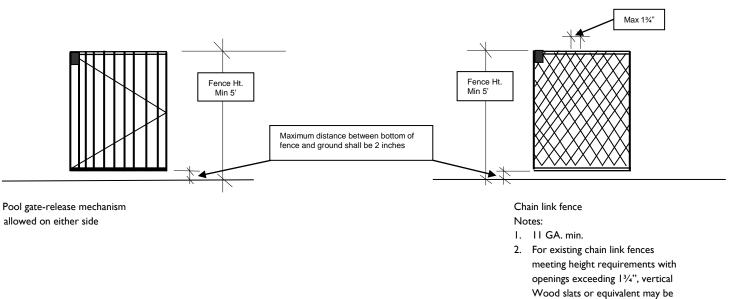
installed to meet code requirements.

SAMPLE FENCE AND GATE CONSTRUCTION FOR SWIMMING POOLS, SPAS, AND HOT TUBS ANY STRUCTURE THAT CONTAINS WATER OVER 18 INCHES DEEP



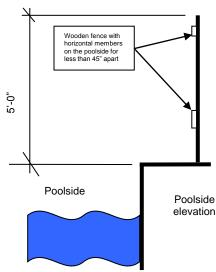
Wrought iron fence with horizontal members at 45" or more apart.

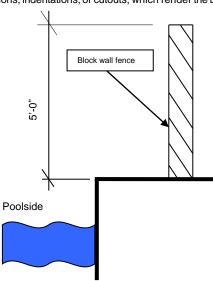
Wrought iron fence with horizontal members less than 45" apart shall be located on the pool side.



Notes:

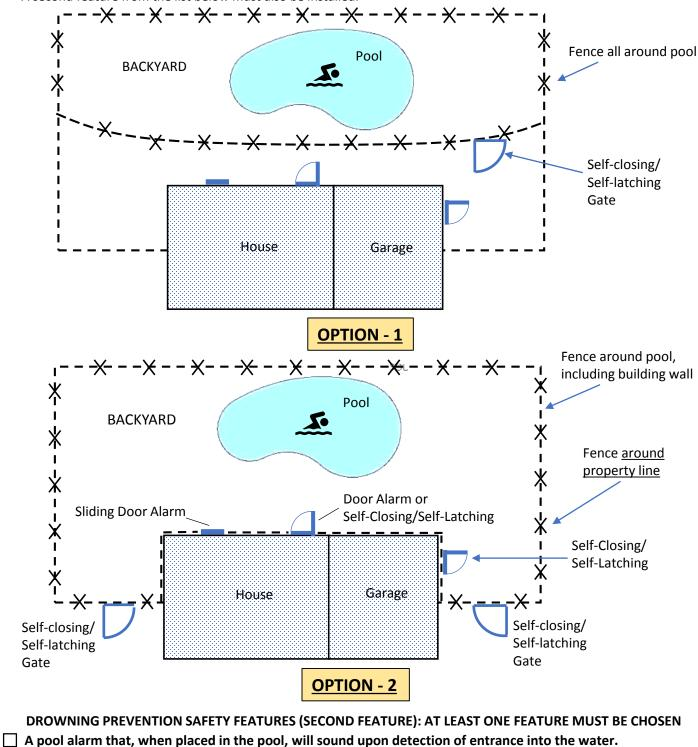
- All pedestrian gates shall be self-closing and self-latching.
- Any decorative design work on the side away from the pool, such as protrusions, indentations, or cutouts, which render the barrier easily climbable, is prohibited.





SWIMMING POOL DROWNING PREVENTION SAFETY FEATURES MEASURE Attachment B

Effective January 1, 2018, Health and Safety Code Section 115922 (Building Code Section 3109.4.4.2) requires new swimming pools or spas or remodeled swimming pools or spas at a private single-family home to be **equipped with at least 2 drowning prevention safety features**. Compliance with the pool enclosure requirements (see below OPTION 1 & OPTION 2) serves as one of the required safety features. A second feature from the list below must also be installed.



The pool alarm shall meet ASTM Standard F2208.

- Removable mesh fencing that meets ASTM Standard F2286 60" high minimum
- A pool safety cover that meets ASTM Standard F1346

□ Other means of protection, if the degree of protection afforded is equivalent to the other devices specified above, and has been independently verified by an approved testing laboratory as meeting standards for the device established by ASTM or ASME.

Note: Release mechanism for doors with direct access from home or accessory structures shall be placed no lower than 54" above the floor, and for gates through enclosure shall be placed no lower than 60" above the ground.